

DON'T MISS A **DIAGNOSIS**.

BIOFIRE® fast syndromic PCR testing for infectious diseases







BIOFIRE® Syndromic Testing

Don't miss the right test the first time.

TRADITIONAL VS. SYNDROMIC TESTING	3
BIOFIRE® FILMARRAY® TORCH	4
BIOFIRE® SYNDROMIC TESTING PANELS	7
RESPIRATORY	8
BLOODSTREAM INFECTION	9
GASTROINTESTINAL	10
MENINGITIS/ENCEPHALITIS	11
PNEUMONIA	12
JOINT INFECTION	13
TROPICAL FEVER	14
BIOFIRE [®] FIREWORKS™	15
CUSTOMER SUPPORT	16

The BIOFIRE[®] line of products from bioMérieux is evolving infectious disease diagnostics.

The BIOFIRE syndromic approach empowers clinicians and lab personnel to choose the right test the first time.

in in

my the part of the

The BIOFIRE® syndromic approach is a symptom-driven broad grouping of probable pathogens into one fast test. Using multiplex PCR technology, a BIOFIRE syndromic test targets a comprehensive menu of microorganisms that may present with similar signs and symptoms. The syndromic approach **maximizes the chance of getting the right answer in a clinically relevant time frame.**

Targeted infectious disease diagnostics limit testing to only a few pathogens associated with a clinical syndrome. By using a molecular syndromic approach and a broad test menu, syndromic testing from bioMérieux can better detect and identify the target with just one easy diagnostic test.

As the industry leader, bioMérieux sets the standard for syndromic infectious disease diagnostics. While the BIOFIRE technology is highly sophisticated, simplicity is a trademark characteristic of the BIOFIRE System. BIOFIRE offers 7 comprehensive panels that are US FDA-cleared and/or CE-marked, designed to detect the most common pathogens and antimicrobial resistance genes. Our innovative, easy-to-use solutions help health care providers better detect and identify infectious targets, enabling quicker, more effective patient care.

Traditional Testing

Traditional methods of pathogen identification can be time consuming and lack sensitivity.¹



One or multiple samples



methods



Results take hours to days



Individual results in multiple separate reports



May have longer patient length of stay

Syndromic Testing

Syndromic testing provides a streamlined workflow and fast, comprehensive results.





One sample One comprehensive test

Results in about an hour

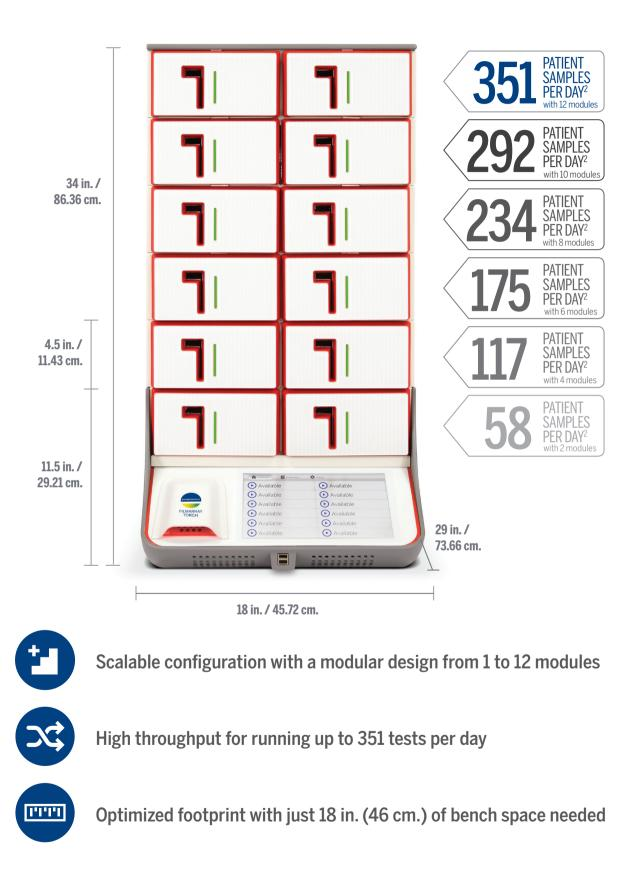


Comprehensive results in a single report



The BIOFIRE® FILMARRAY® TORCH

The most advanced syndromic testing



2. Calculations based on running the BIOFIRE® Respiratory 2.1 plus Panel over a 24-hour day.

Easier Testing, Faster Results



2 minutes of hands-on time

Sample preparation and test loading are quick and easy, taking just two minutes of hands-on time to complete.



Results in about an hour

The BIOFIRE FILMARRAY TORCH's automated syndromic molecular test can be completed in about an hour.



Bidirectional connection to LIS

The BIOFIRE FILMARRAY TORCH can be interfaced with the Laboratory Information System (LIS) in either unidirectional or bidirectional HL7 configurations—saving time and reducing the likelihood of error without sacrificing data security. The BIOFIRE FILMARRAY TORCH is capabe of interfacing with most major LIS.



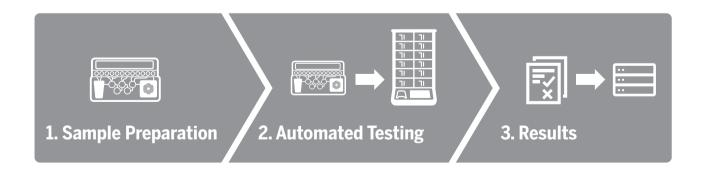
All-in-one technology

The user-friendly, multiplex, nested PCR system incorporates sample preparation, amplification, detection, and analysis in one pouch.

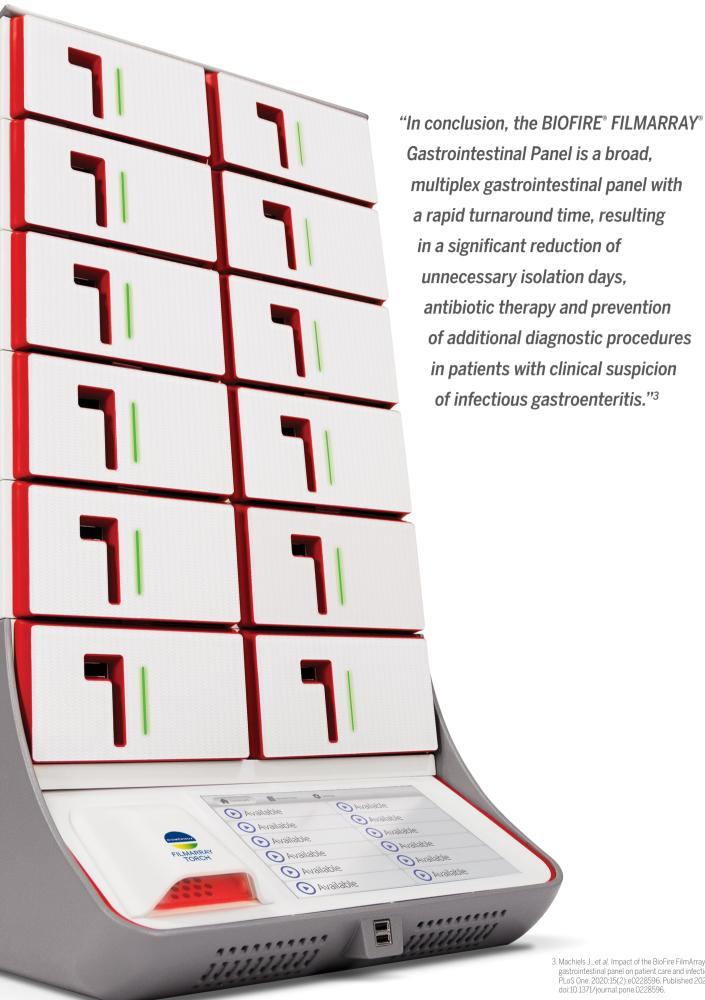


Any tech, any shift

With no precise pipetting required, the BIOFIRE FILMARRAY TORCH can be easily used by any tech on any shift at any size institution.*



*Can be run by any technician with proper laboratory training



3. Machiels J., et al. Impact of the BioFire FilmArray gastrointestinal panel on patient care and infection control. PLoS One. 2020;15(2):e0228596. Published 2020 Feb 6. doi:10.1371/journal.pone.0228596.

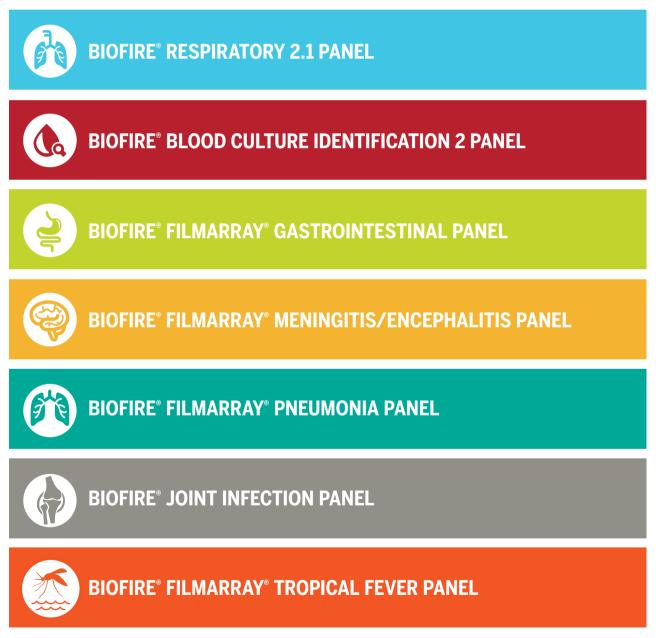
Fast Answers with BIOFIRE® Syndromic Panels

Comprehensive panels offer better diagnostics

Comprehensive panels remove the guesswork. Each BIOFIRE Panel targets an infectious disease syndrome by combining a broad grouping of probable pathogenic causes into a single test.

The CE-marked and/or FDA cleared BIOFIRE Panels test for viruses, bacteria, parasites, yeast, and antimicrobial resistance genes.







Sample Type: 0.3 mL of nasopharyngeal swab in transport media or saline

1 Test. 22 Targets. ~45 Minutes.

The BIOFIRE FILMARRAY RP2.1 Panel identifies the most common viral and bacterial pathogens including SARS-CoV-2—that cause respiratory tract infections, which can present with nearly indistinguishable symptoms. An unprecedented run time of about 45 minutes enables higher efficiency and throughput on the BIOFIRE® FILMARRAY® 2.0 and the BIOFIRE® FILMARRAY® TORCH Systems. Fast and accurate respiratory PCR test results may enable better-informed diagnosis and treatment of patients. Quick turnaround on a broad menu of pathogens may also help clinicians make vital decisions regarding admission, isolation, cohorting, and additional diagnostic testing.

Panel Menu

VIRUSES

Adenovirus Coronavirus 229E Coronavirus HKU1 Coronavirus NL63 Coronavirus OC43 Severe acute respiratory syndrome coronavirus 2 (SARS-CoV-2) Human metapneumovirus Human rhinovirus/enterovirus Influenza A virus Influenza A virus A/H1 Influenza A virus A/H3 Influenza A virus A/H1-2009 Influenza B virus Parainfluenza virus 1 Parainfluenza virus 2 Parainfluenza virus 3 Parainfluenza virus 4 Respiratory syncytial virus

BACTERIA

Bordetella parapertussis Bordetella pertussis Chlamydia pneumoniae Mycoplasma pneumoniae

Overall Performance: 97.1% sensitivity, 99.3% specificity⁴ **SARS-CoV-2 Performance:** 98.4% PPA, 98.9% NPA⁵

FDA cleared

Overall performance based on prospective clinical study for the BIOFIRE® FILMARRAY® Respiratory 2 plus Panel, data on file, BioFire Diagnostics.
Overall performance based on prospective SARS-CoV-2 clinical study for the BIOFIRE® Respiratory 2.1 plus Panel in comparison to 3 EUA tests, data on file, BioFire Diagnostics.



Sample Type: 0.2 mL positive blood culture media

1 Test. 43 Targets. ~1 Hour.

The BIOFIRE FILMARRAY BCID2 Panel tests a single positive blood culture sample to simultaneously provide results for multiple organisms and organism groups that cause bloodstream infections, as well as genetic markers associated with antimicrobial resistance. Fast identification of the organism(s) in the blood culture, along with information about antimicrobial resistance gene presence for select microorganisms, may aid in making appropriate treatment decisions.⁶

Panel Menu

GRAM-NEGATIVE BACTERIA

Acinetobacter calcoaceticusbaumannii complex Bacteroides fragilis Enterobacterales Enterobacter cloacae complex Escherichia coli Klebsiella aerogenes Klebsiella oxytoca Klebsiella pneumoniae group Proteus spp. Salmonella spp. Serratia marcescens Haemophilus influenzae Neisseria meningitidis Pseudomonas aeruginosa Stenotrophomonas maltophilia

GRAM-POSITIVE BACTERIA

Enterococcus faecalis Enterococcus faecium Listeria monocytogenes Staphylococcus spp. Staphylococcus aureus Staphylococcus epidermidis Staphylococcus lugdunensis Streptococcus spp. Streptococcus agalactiae Streptococcus pneumoniae Streptococcus pyogenes

YEAST

Candida albicans Candida auris Candida glabrata Candida krusei Candida parapsilosis Candida tropicalis Cryptococcus (C. neoformans/C. gattii)

ANTIMICROBIAL RESISTANCE GENES

Carbapenemases IMP KPC OXA-48-like NDM VIM

Colistin Resistance mcr-1

ESBL CTX-M

Methicillin Resistance

mecA/C mecA/C and MREJ (MRSA)

Vancomycin Resistance vanA/B

Performance: 99.0% sensitivity, 99.7% specificity⁷

FDA cleared | $C \in \mathbb{C}_{2797}$

6. Sparks R, *et al.* Pathology. 2021.53(7):889-895 7. Overall performance is the aggregate of the prospective, archived, and seeded data from the clinical studies. Data on file, BioFire Diagnostics



Sample Type: 0.2 mL stool collected in Cary Blair transport medium

1 Test. 22 Targets. ~1 Hour.

The BIOFIRE FILMARRAY GI Panel tests stool in Cary Blair for the bacteria, viruses, and parasites most commonly associated with gastroenteritis. Quickly identifying the probable pathogen can ensure appropriate targeted treatment and patient management and help decrease infectious gastroenteritis, which can lead to prolonged or severe illness.

Panel Menu

BACTERIA

Campylobacter (C. jejuni/C. coli/C. upsaliensis) Clostridioides (Clostridium) difficile (toxin A/B)* Plesiomonas shigelloides Salmonella Vibrio (V. parahaemolyticus/V. vulnificus/V. cholerae) Vibrio cholerae Yersinia enterocolitica Diarrheagenic Escherichia coli/Shigella Enteroaggregative E. coli (EAEC) Enteropathogenic E. coli (EPEC) Enterotoxigenic E. coli (ETEC) lt/st Shiga-like toxin-producing E. coli (STEC) stx1/stx2 E. coli 0157 Shigella/Enteroinvasive E. coli (EIEC)

*Selective reporting available for C.Diff

VIRUSES

Adenovirus F40/41 Astrovirus Norovirus GI/GII Rotavirus A Sapovirus (I, II, IV, and V)

PARASITES

Cryptosporidium Cyclospora cayetanensis Entamoeba histolytica Giardia lamblia

Performance: 98.7% sensitivity, 99.2% specificity⁸

FDA cleared $| C \epsilon_{2797}$

8. Overall performance based on prospective clinical study for the BIOFIRE® FILMARRAY® Gastrointestinal Panel, data on file, BioFire Diagnostics.



Sample Type: 0.2 mL of cerebrospinal fluid (CSF)

1 Test. 14 Targets. ~1 Hour.

Every minute counts and time to diagnosis is critical when it comes to meningitis and encephalitis. The right treatment depends on fast identification of the pathogen as bacterial, viral, or yeast. The BIOFIRE FILMARRAY ME Panel utilizes a syndromic approach simultaneously testing for a comprehensive set of 14 of the most common pathogens associated with central nervous system (CNS) infections—to deliver actionable results in about an hour, allowing clinicians to make timely and optimal treatment decisions.

Panel Menu

BACTERIA

Escherichia coli K1 Haemophilus influenzae Listeria monocytogenes Neisseria meningitidis Streptococcus agalactiae Streptococcus pneumoniae

VIRUSES

Cytomegalovirus (CMV) Enterovirus (EV) Herpes simplex virus 1 (HSV-1) Herpes simplex virus 2 (HSV-2) Human herpesvirus 6 (HHV-6) Human parechovirus (HPeV) Varicella zoster virus (VZV)

YEAST

Cryptococcus (C. neoformans/C. gattii)

Performance: 94.2% sensitivity, 99.8% specificity⁹

FDA cleared $| C \epsilon_{2797}$

9. Overall performance based on prospective clinical study for the BIOFIRE® FILMARRAY® Meningitis/Encephalitis Panel, data on file, BioFire Diagnostics.



Sample Type: Sputum-like (including ETA) and BAL-like (including BAL and mini BAL)

1 Test. 33 Targets. ~1 Hour.

Fast identification of probable causative pathogens and antimicrobial resistance genes can help healthcare providers quickly determine how best to treat a lower respiratory tract infection. The BIOFIRE FILMARRAY PN Panel tests for 26 of the most common bacterial and viral pathogens associated with pneumonia, along with 7 antimicrobial resistance genes.

Panel Menu

BACTERIA (SEMI-QUANTITATIVE)

Acinetobacter calcoaceticusbaumannii complex Enterobacter cloacae complex Escherichia coli Haemophilus influenzae Klebsiella aerogenes Klebsiella oxytoca Klebsiella pneumoniae group Moraxella catarrhalis Proteus spp. Pseudomonas aeruginosa Serratia marcescens Staphylococcus aureus Streptococcus agalactiae Streptococcus pneumoniae Streptococcus pyogenes

ATYPICAL BACTERIA (QUALITATIVE)

Chlamydia pneumoniae Legionella pneumophila Mycoplasma pneumoniae

VIRUSES

Adenovirus Coronavirus Human metapneumovirus Human rhinovirus/enterovirus Influenza A virus Influenza B virus Parainfluenza virus Respiratory syncytial virus

ANTIMICROBIAL RESISTANCE GENES

Carbapenemases IMP KPC NDM OXA-48-like VIM

ESBL CTX-M

Methicillin Resistance mecA/C and MREJ (MRSA)

Performance: BAL-like (including BAL and mini-BAL): 96.2% sensitivity, 98.3% specificity; Sputum-like (including ETA): 96.3% sensitivity, 97.3% specificity¹⁰

FDA cleared $| \mathbf{C} \mathbf{E}_{2797}$

10. Overall performance based on prospective clinical study for the BIOFIRE® FILMARRAY® Pneumonia Panel, data on file, BioFire Diagnostics.



Sample Type: 0.2 mL of synovial fluid

1 Test. 39 Targets. ~1 Hour.

The BIOFIRE FILMARRAY JI Panel tests for common causes of prosthetic joint infections and septic arthritis. The BIOFIRE FILMARRAY JI Panel includes assays for 39 targets, including gram-positive bacteria, gram-negative bacteria, yeast, and antibiotic resistance genes. Through fast pathogen identification, the BIOFIRE FILMARRAY JI Panel may aid in pathogen guided patient management.

Panel Menu

GRAM-POSITIVE BACTERIA

Anaerococcus prevotii/vaginalis Clostridium perfringens Cutibacterium avidum/granulosum Enterococcus faecalis Enterococcus faecium Finegoldia magna Parvimonas micra Peptoniphilus Peptostreptococcus anaerobius Staphylococcus aureus Staphylococcus lugdunensis Streptococcus spp. Streptococcus spp. Streptococcus galactiae Streptococcus pneumoniae Streptococcus pyogenes

GRAM-NEGATIVE BACTERIA

Bacteroides fragilis Citrobacter Enterobacter cloacae complex Escherichia coli Haemophilus influenzae Kingella kingae Klebsiella aerogenes Klebsiella pneumoniae group Morganella morganii Neisseria gonorrhoeae Proteus spp. Pseudomonas aeruginosa Salmonella spp. Serratia marcescens

YEAST

Candida spp. Candida albicans

ANTIMICROBIAL RESISTANCE GENES

Carbapenemases IMP KPC NDM OXA-48-like VIM

ESBL CTX-M

Methicillin Resistance mecA/C and MREJ (MRSA)

Vancomycin Resistance vanA/B

Performance: 91.7% sensitivity, 99.8% specificity¹¹

FDA cleared $| C \epsilon_{2797} |$

11. Overall performance based on prospective clinical study for the BIOFIRE® Joint Infection Panel, data on file, BioFire Diagnostics.



Sample Type: 0.2 mL of human whole blood collected in EDTA tubes

1 Test. 6 Targets. ~50 Minutes.

The BIOFIRE FILMARRAY TF Panel tests for a syndromic grouping of bacteria, viruses and parasites most often associated with tropical fever infections. Using multiplex PCR technology, the BIOFIRE FILMARRAY TF Panel enables fast, accurate results on 6 targets in ~ 50 minutes.

Panel Menu

VIRUSES Chikungunya Dengue (serotypes 1,2,3 and 4) **BACTERIA** *Leptospira* spp. **PARASITES**

Plasmodium spp. Plasmodium falciparum Plasmodium vivax/ovale

Performance: 95.1% sensitivity, 99.8% specificity¹²

FDA cleared | C E₂₇₉₇

12. Performance claims are based on DEN200043 (De Novo) Global Fever Panel Clinical Studies (on file at bioMérieux)

Data-driven Decision Making

Take your BIOFIRE[®] Systems even further with BIOFIRE[®] FIREWORKS[™].



FS

BIOFIRE[®] FIREWORKS[™]

Boost efficiency, improve productivity with data-powered insights for BIOFIRE systems.

Take BIOFIRE systems further with data-driven decisions. FIREWORKS[™] offers a centralized data management web portal that delivers comprehensive insights and analytics on BIOFIRE System performance, test results, utilization, pathogen surveillance, workflow management, and more.

Safe, Secure, and Private.

At bioMérieux, we understand that keeping customer and patient data safe is critical which is why we place cybersecurity at the hear of our business. FIREWORKS™ is designed, developed, and implemented following industry standards and regulations utilizing the Secure Development Lifecycle to ensure safety, security, and privacy.



BIOMÉRIEUX VISION SUITE

BIOMÉRIEUX VISION SUITE turns laboratory and hospital data into insightful, actionable information to support diagnostic and clinical decisions at all stages.

By providing a comprehensive suite of software solutions that collect, analyze, and merge various sources of data, BIOMÉRIEUX VISION SUITE empowers you to make the right decisions at the right time.

Peace of Mind All the Time

First in diagnostics. First in customer care.

bioMérieux has a skilled team dedicated to client success. Our customer support team provides global product support, solution training courses, LIS connectivity assistance, and instrument or chemistry related troubleshooting. We are committed to the speedy resolution of all technical issues, maximized when using VILINK[®] for remote support and troubleshooting through a secure connection. Moreover VILINK[®] enables automatic software, firmware and security updates—including FIREWORKS installation and updates.



International Support

For international BIOFIRE technical assistance and support, please contact your local bioMérieux representative or distributor.




Help at Your Fingertips

With a complete suite of resources, our customers have access to everything they need for set-up, verification, and integration of BIOFIRE[®] FILMARRAY[®] Systems.

Our website provides documents to assist with verification, EC Declarations of Conformity, and continuing education for all customers.

Our website **biomerieux.com** provides documents to assist with verification, EC Declarations of Conformity, Advisory Notices, Information Sheets, Product Support Documents, and other resources.





The purchase of this product includes a limited, non-transferable license under specific claims of one or more US patents listed on the bioMérieux website (http://www.biomerieux-usa.com/patents) owned by bioMérieux, BioFire Diagnostics, and/or the Research Foundation of The University of Utah.

The blue logo, BIOFIRE and FILMARRAY logos, and BIOMÉRIEUX, BIOFIRE, and FILMARRAY are used, pending, and/or registered trademarks belonging to bioMérieux or BioFire or one of their subsidiaries or companies. Document and/or picture not legally binding. Modifications can be made without prior notice. No part of this document may be reproduced or transmitted in any form or by any means, electronic or mechanical, for any purpose, without the express written permission of bioMérieux / BioFire Diagnostics.

Contact Us

bioMérieux S.A. 69280 Marcy l'Etoile France Tel: +33 (0) 4 78 87 20 00 Fax: +33 (0) 4 78 87 20 90 **biomerieux.com**